Urban Forestry 1900 SW 4th Ave. Suite 5000

1900 SW 4st Ave. Suite 5000 Portland, OR 97201

Email: trees@portlandoregon.gov Tel: (503) 823-TREE (8733) Fax: (503) 823-4493

TREE REMOVAL & REPLANTING PERMIT APPLICATION INSTRUCTIONS

Need help? Visit www.portlandoregon.gov/trees, email trees@portlandoregon.gov, or call 503-823-TREE (8733)

When do I need to apply for a Tree Removal & Replanting Permit from Urban Forestry?

You will need to apply for a Tree Removal & Replanting Permit when <u>no development is occurring on-site</u> and you want to:

- remove a street tree (a tree in the City right-of-way); and/or
- remove a private property tree that is 12 inches or larger in diameter at breast height (DBH; the diameter of a tree measured at 4.5 feet above the ground).

What if the property is in an environmentally sensitive or historic area?

In certain environmental overlay zones and plan districts, private property trees of <u>any</u> size may require a permit for removal and a signed arborist form may be required before the permit can be issued.

These areas include:

- Johnson Creek Basin Plan District
- Rocky Butte Plan District
- South Auditorium Plan District
- Environmental overlay zones (designated by "c" or "p")
- Greenway overlay zones (designated by "n" "q" "g" "i" or "r")
- Pleasant Valley Natural Resources overlay zone (designated by "v")
- Scenic Corridor overlay zone (designated by "s")
- Multnomah County District Drainage, MCDD


(refer to www.mcdd.org/your-drainage-district)

Determine if the property is in one of these overlay zones or plan districts by visiting <u>www.portlandmaps.com</u>. Overlay zone and plan district information can be found under the zoning section of the maps page.

If the property is located in one or more of these overlay zones or plan districts, call 503-823-TREE (8733) to determine if the tree requires a permit for removal.

When is a permit typically granted for tree removal?

- Street trees: dead, dying, or dangerous trees
- **Private trees:** the tree meets at least one of the following conditions:
 - dead, dying, or dangerous
 - within 10 feet of a building or attached structure
 - on the nuisance tree list
 - up to 4 healthy trees smaller than 20 inches in diameter at breast height (DBH, measured at 4.5 feet above the ground) will be approved for removal per site per calendar year if they are not Heritage Trees or trees required as the condition of a previous permit



Tree Removal & Replanting Permit Application Instructions

- 1) Fill out one application per property. Include both street trees and private property trees to be removed.
- 2) All information is required. Incomplete applications will not be processed and will cause delays.
- 3) Submit the completed application and fee in **one** of the following two ways:
 - in person at the Development Services Center (DSC), 1900 SW 4th Ave. 1st Floor
 - Mon, Tue, Wed, and Fri from 8am-12pm and 12:30-3p.m.; Thursdays 8am-noon
 - Pay with cash, check or credit or debit card (Note: there may be a wait time at the DSC)
 - by mail to Portland Parks & Recreation Urban Forestry, 1900 SW 4th Ave. Suite 5000, Portland, OR 97201 (preferred)
 - Include a check or money order for \$35 made out to <u>City of Portland</u>
- 4) After submitting the application, identify the tree(s) to be removed by tying a yellow ribbon around the trunk at 4.5 feet above the ground.

Application fee

A non-refundable application fee of \$35 must be included with each tree removal application. Checks and money orders should be addressed to **City of Portland**.

Site plan & mitigation plan

Each Tree Removal & Replanting Permit Application must include a site plan. Site plans can be sketches drawn to scale or a marked aerial photo of the property from www.portlandmaps.com. A template is provided in the application for your convenience.

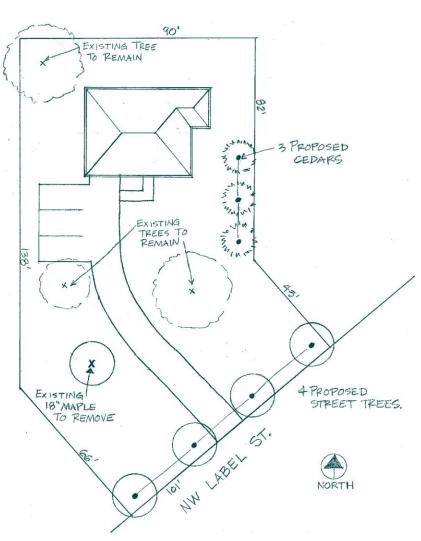
Site plans must show the location of the tree(s) to be removed in relation to other trees, buildings, and lot lines. Site plans must also show the location and species of proposed replacement trees.

Tree photos

In order to get a private tree removal permit quickly, please submit enough photos of each tree to convey:

- Tree circumference at 4.5 feet— A photo with a measuring tape wrapped around the trunk at 4.5 feet above the ground. Note that you will have to convert this measurement to diameter later.
- Tree species—A photo of the tree's form as well as a close-up photo of the tree's leaves or twigs or fruits or flowers

Site plan / mitigation plan example



• **Distance from building or attached structure**—If the private property tree is within 10 feet of a building or attached structure, include a photo that shows the distance with a measuring tape from the base of the tree to the nearest edge of the building or attached structure

Photos must be printed; staff will not accept emailed photos.

Photos that do not clearly show the tree's circumference, species, and/or distance from the nearest building or attached structure will be sent to inspection and will cause delays in obtaining a private tree removal permit.

Street tree removal permits always require an inspection, therefore photos are not critical for street trees.

Permit process

- 1. Determine if a permit from Urban Forestry is required to remove the tree(s).
- 2. Complete the Tree Removal & Replanting Permit Application and submit it to Urban Forestry along with the \$35 application fee. Make checks out to **City of Portland**.
- 3. Mark the tree(s) under consideration with yellow ribbon at 4.5 feet from the ground for identification.
- 4. For street trees and private property trees that require an on-site inspection (street trees will always require and inspection), an Urban Forestry Tree Inspector will conduct a site visit in 15-20 business days of receiving the completed application. To check the status of a permit application, visit www.portlandoregon.gov/trees/permits. After inspecting the site, the Tree Inspector will contact the applicant with a decision.
- 5. If the application has been approved, the Tree Inspector informs the applicant of the number of trees required for replanting and sends the applicant a list of approved tree species for replanting. The applicant must inform the Tree Inspector of the species of tree(s) to be replanted before the permit can be issued. Some approved cases require a 2-week public notice and appeal period before the permit can be issued. Appeals are heard by the Urban Forestry Appeals Board.
- 6. Some applications will require a 2 week public posting period. Visit www.portlandoregon.gov/trees/appeals for information.
- 7. If there are no appeals, the Tree Inspector can issue the Tree Removal & Replanting Permit after the 2-week public notice period has expired.
- 8. Once receiving a Tree Removal & Replanting Permit, the applicant has up to 90 days to remove the tree(s), grind the stump(s), and replant the tree(s).
- 9. You must call the Oregon Utility Locate Hotline (811) before conducting <u>any</u> ground-disturbing activities, such as tree stump grinding or tree planting.

Urban Forestry

1900 SW 4th Ave. Suite 5000 Portland, OR 97201

Email: trees@portlandoregon.gov Tel: (503) 823-TREE (8733) Fax: (503) 823-4493

TREE REMOVAL & REPLANTING PERMIT APPLICATION

Need help? Visit www.portlandoregon.gov/trees, email trees@portlandoregon.gov, or call 503-823-TREE (8733)

All information is required. Fill out the application completely and legibly. Include \$35 fee with application.

| An information is required. Fin out the application completely and legiony. Include \$33 fee with application. | | | |
|---|----------------|--|--|
| APPLICANT INFORMATION – Property Owner signature is required on page 4 | | | |
| Property Owner Name | | | |
| Mailing Address | | | |
| Phone Email | | | |
| Applicant ☐ Check here if same as Property Owner (if same, skip this section) | | | |
| □ contractor / arborist □ property manager □ other | | | |
| Name Company | | | |
| Mailing Address | | | |
| Phone Email | | | |
| How would you like the permit decision sent? ☐ emailed to applicant ☐ mailed to applicant | | | |
| | | | |
| PERMIT TYPE – Check <u>one</u> : | | | |
| □ This is a standard Tree Removal & Replanting Permit Application. □ The tree was an immediate hazard/danger to people or property and had to be removed. I am submitting this application as an emergency tree removal application in order to receive a retroactive Tree Removal & Replanting Permit. I have included photographic evidence of the hazard. To determine whether a tree qualifies for emergency removal, call 503-823-TREE (8733) or visit www.portlandoregon.gov/trees/emergencies. The property owner may be found in violation of Title 11 if it is determined that regulated trees were removed without a permit and it was not an emergency. □ I am required to submit this application as part of a Tree Permit Violation Review. Enclosed is a fee of \$250. | | | |
| TREE INFORMATION - Mark the trees with yellow ribbon for identification | | | |
| - | | | |
| Address of the tree(s): | | | |
| Total number of trees requested for removal: | | | |
| PHOTOS | Staff Use Only | | |
| Attach photographs of each tree to convey: Tree circumference at 4.5 feet—A photo with a measuring tape wrapped around the tree trunk at 4.5 feet above the ground Tree species—A photo of the tree's form as well as a close-up photo of the tree's leaves or twigs or fruits or flowers Distance from building or attached structure—If the private property tree is within 10 feet | IVR #: | | |
| of a building or attached structure, include a photo that shows the distance with a measuring | | | |

tape from the base of the tree to the nearest edge of the building or attached structure

Attaching these photos will ensure you receive your private tree removal permit promptly.

If you wish to remove more than 3 trees, either attach additional pages of tree information or download and fill out the Tree Removal & Replanting Application Supplemental Page, available at www.portlandoregon.gov/trees/removalpermits.

| TREE INFO cont. - Complete one section for each tree proposed for removal. Attach additional pages as needed. | | | |
|---|--|--|--|
| Tree 1 Species: | | | |
| Tree trunk <u>diameter</u> at 4.5 feet above the ground:inches (diameter = circumference ÷ 3.14) | | | |
| Location (check one): ☐ right-of-way ☐ private property ☐ parking lot | | | |
| ☐ other (describe) | | | |
| Is the tree trunk within 10' of a building or attached structure? no yes (describe) | | | |
| Is the tree required to be preserved as part of a past land use review or other permit? \square no \square I don't know | | | |
| ☐ yes (describe) | | | |
| Reason for removal: dead dying dangerous other: | | | |
| Comments: | | | |
| | | | |
| Tree 2 Species: | | | |
| Tree trunk <u>diameter</u> at 4.5 feet above the ground:inches (diameter = circumference ÷ 3.14) | | | |
| Location (check one): ☐ right-of-way ☐ private property ☐ parking lot | | | |
| other (describe) | | | |
| Is the tree trunk within 10' of a building or attached structure? no yes (describe) | | | |
| Is the tree required to be preserved as part of a past land use review or other permit? no I don't know | | | |
| ☐ yes (describe) | | | |
| Reason for removal: dead dying dangerous other: | | | |
| Comments: | | | |
| | | | |
| Tree 3 Species: | | | |
| Tree trunk <u>diameter</u> at 4.5 feet above the ground:inches (diameter = circumference ÷ 3.14) | | | |
| Location (check one): ☐ right-of-way ☐ private property ☐ parking lot | | | |
| ☐ other (describe) | | | |
| Is the tree trunk within 10' of a building or attached structure? no yes (describe) | | | |
| Is the tree required to be preserved as part of a past land use review or other permit? no I don't know | | | |
| ☐ yes (describe) | | | |
| Reason for removal: dead dying dangerous other: | | | |
| Comments: | | | |
| | | | |

SITE PLAN & MITIGATION PLAN

Draw your site plan / mitigation plan in the space below, or attach a separate page printed from www.portlandmaps.com. See the instructions for an example site plan. You must include:

- Location of trees proposed for removal, with tree diameter and species labeled
- Proposed location of replacement trees, with species labeled permit will be delayed if information not provided
- Building, driveway, and lot outlines
- Street names
- North arrow


MITIGATION PLAN / TREE REPLACEMENT

Each tree removed must be replaced with one tree. Replacement tree species and location must be shown on the plan in order for the application to be accepted.

Trees should be replanted in the right-of-way first if there is room; if not room, replanting may occur on private property. If greater than tree-for-tree replacement is required, you will be notified.

| # of street trees to be replanted: Species: Street tree planting requires an inspection. Species must be selected from the City's approved street tree planting lists (<u>www.portlandoregon.gov/trees/plantinglists</u>). |
|--|
| # of private property trees to be replanted: Species: Species selected must reach at least 15 feet in height at maturity in order to be considered a valid replacement tree. |
| ☐ Applicant requests a waiver from mitigation requirements (Waivers will only be granted when on-site and right of way tree density standards are met in accordance with 11.40.060.C.1 and the tree was not required under any other city code provision. Waiver requests must also include species and location of all existing on-site and right of way trees on site plan below.) |

Site Plan / Mitigation Plan



| PLAN DISTRICTS AND OVERLAY ZONES | | | | |
|---|--|--|--|--|
| Removal & Replanting Permit can be issued. Tzone, call 503-823-TREE (8733) or visit <u>www.p</u> | or overlay zone, a signed arborist form may be reconstructed in a regulate portlandmaps.com (overlay zones and plan district mental Arborist Form is at www.portlandoregon.go | ed plan district or overlay s are listed under the | | |
| What plan district is the tree located in? Ch | eck one. | | | |
| ☐ I don't know. | | | | |
| ☐ None. No arborist form required if also not | t in a regulated overlay zone. | | | |
| <u> </u> | st form may be required for privately owned trees. | | | |
| Rocky Butte Plan District. Arborist form may be required for privately owned trees. | | | | |
| South Auditorium Plan District. Arborist form may be required for privately owned trees. | | | | |
| | No arborist form required if also not in a | regulated overlay zone | | |
| What overlay zone(s) is the tree located in? | • | regulated overlay zone. | | |
| I don't know. | Спеск ан тнат арргу. | | | |
| None. No arborist form required if also not | t in a regulated plan district. | | | |
| "c" or "p": Environmental. Arborist form mag | y be required for privately owned trees. | | | |
| ☐ "n" "q" "g" "i" or "r": Greenway. Arborist form may be required for privately owned trees. | | | | |
| ☐ "v": Pleasant Valley Natural Resources. Arborist form may be required for privately owned trees. | | | | |
| \square "s": Scenic Corridor. Arborist form may be r | equired for privately owned trees. | | | |
| MCDD. Multnomah County Drainage Distric | ct. www.mcdd.org/your-drainage-district | | | |
| Other: | No arborist form required if also not in a re | egulated plan district. | | |
| NOTICES | · | | | |
| | information set forth in this application are true and | d complete to the hest of | | |
| my knowledge. I understand that any falsification application or any other required document, as revocation of permit, regardless of how or when | on, misrepresentation or omission of fact (whether well as any misleading statement or omission, mandiscovered. I certify that I have done my due diligand understand that the application fee is non-refu | intentional or not) in this ay be cause for gence to determine that I | | |
| | n authorized to submit this application as the prope trunk straddles property lines, all owners must sign | | | |
| removal. I understand that submitting an applic before beginning any work. Failure to obtain a \$1,000 per violation per day in accordance with | agree to comply with City of Portland Code Title 12 cation does not entitle me to a permit, and I must he permit or violating the terms of a permit may result in City Code Title 11; additional fines may also appers, and employees for any damage or injury cause | ave the permit in hand t in civil penalties of up to ly. I agree to hold | | |
| requirements as outlined in the conditions of th | h Trees: If a removal permit is granted, I agree to be permit. I understand that replanting is a condition than one to one replacement. I understand that I as | n of a tree removal permit | | |
| | bove named property owner hereby gives permisses to enter the property for the purpose of tree inspection after the permit is issued. | | | |
| Property Owner Name: | Property Owner Signature: | Date: | | |
| If applicable, Neighboring Owner Name: | Signature: | Date: | | |
| Applicant Name: | Applicant Signature: | Date: | | |

Submit applications in person at: Development Services Center, 1900 SW 4th Ave. 1st Floor, Portland, OR 97201. Mail application and fee to: PP&R Urban Forestry, 1900 SW 4th Ave. Suite 5000, Portland, OR 97201. Address checks to City of Portland. To check the status of your application, visit www.portlandoregon.gov/trees/permitstatus.